# Corporate Parenting Panel CLA Update

**CYPS Strategy Team Q2 2021-22** 



## Performance Management Framework: Key Questions

- What are the characteristics of our cohort of children in care and care leavers?
- Do our partner agencies understand their role in supporting us as corporate parents?
- How are we giving children and young people the chance to express their views, wishes and feelings? How do we know those are being acted on?
- How do we show children in our care that we have high aspirations for them?
- Are we providing stable environments for children in our care?
- What are we doing to look after the health and wellbeing of children in our care?
- What are outcomes like for our care leavers?

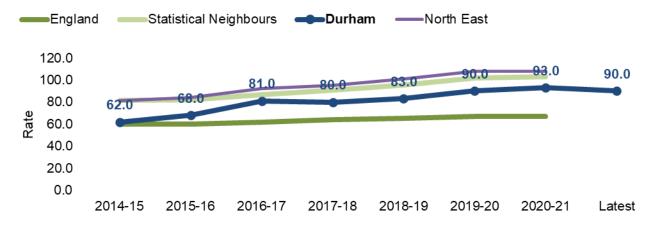
Adapted from LGA Corporate Parenting Resource



### **GREAT THINGS**

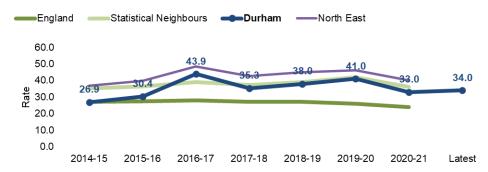
## **Children Looked After: 912**

Rate of children looked after at 31 March per 10,000 children aged under 18 years



#### Our CLA rate remains 3rd lowest in North East

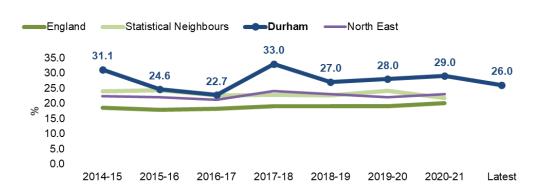
Rate of children who started to be looked after during the year per 10,000 children



177 children became looked after in last 6 months

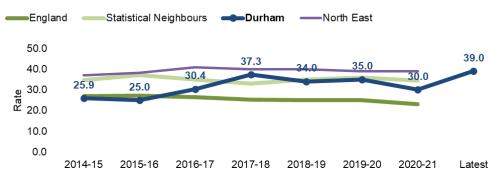
## 13 Unaccompanied Asylum Seeking Children

CLA started in the year by age: % Age: Under 1



## Reducing u1 CLA starts as % of all CLA starts

Rate of children who ceased to be looked after during the year per 10,000 children

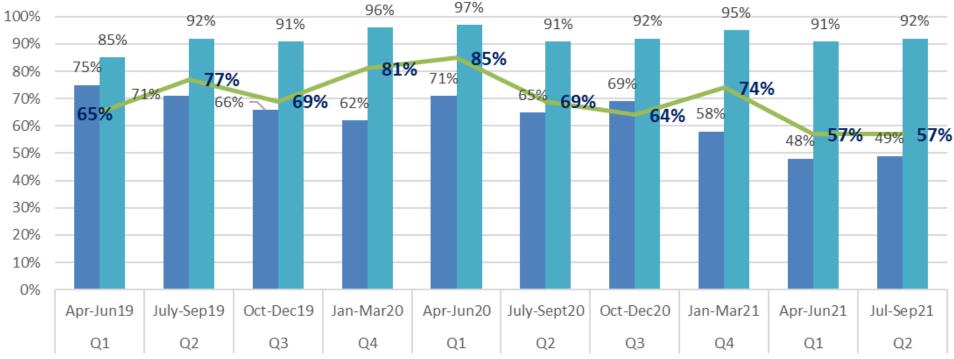


198 CLA ended in last 6 months

### **GREAT THINGS**

## **Initial Health Assessments**





- LA Indicator: Coram BAAF paperwork and consent received from LA within 0-7 working days of child coming into care (AMENDED to 0-5 Days from 2021)
- CDDFT Indicator: Number of children offered an IHA appointment by CDDFT within 15 working days of health receiving correctly completed paperwork and consent from Local Authority
- Statutory Indicator: Of the number of children coming into care in the quarter; number of children seen by a Paediatrician within 20 working days of coming into care



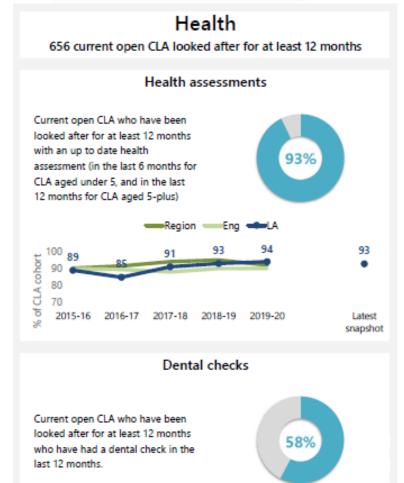
## Together we can do GREAT THINGS

	04-Jun-19		11-Mar-20		27-Sep-21		No. change	% change on	No. change	% change
Placement Type	No.	%	No.	%	No.	%	on Jun19	Jun19	pre-lockdown	pre-lockdown
External Residential	31	3%	38	4%	55	6%	24	77%	17	45%
Friends and Family	134	14%	126	14%	129	14%	-5	-4%	3	2%
Unapproved Carers	5	1%	10	1%	4	0%	-1	-20%	-6	-60%
IFA	126	14%	159	18%	166	18%	40	32%	7	4%
In House Foster Care	422	45%	430	48%	388	43%	-34	-8%	-42	-10%
In House Residential	31	3%	26	3%	32	4%	1	3%	6	23%
Independent Living	9	1%	8	1%	4	0%	-5	-56%	-4	-50%
NHS/Health Trust	2	0%	1	0%	2	0%	0	0%	1	100%
Placed For Adoption	24	3%	23	3%	32	4%	8	33%	9	39%
Placed With Parents	66	7%	62	7%	65	7%	-1	-2%	3	5%
Full Care Order	<i>57</i>	6%	47	5%	49	5%	-8	-14%	2	4%
Interim Care Order	9	1%	15	2%	16	2%	7	78%	1	7%
Residential School	2	0%	2	0%	0	3%	-2	-100%	-2	-100%
Secure	1	0%	1	0%	3	0%	2	200%	2	200%
Supported Lodgings	12	1%	15	2%	31	3%	19	158%	16	107%
YOI/Prison	1	0%	1	0%	0	0%	-1	-100%	-1	-100%
Grand Total	932	100%	902	100%	911	1	-21	-2%	9	1%



## Together we can do

## **GREAT THINGS**



2016-17 2017-18 2018-19

% of CLA cohort

50

Missing Episodes:

382

Missing Children:

81

Return to Home Interviews

58

Latest snapshot 372 Offered 313 Accepted 313 Completed

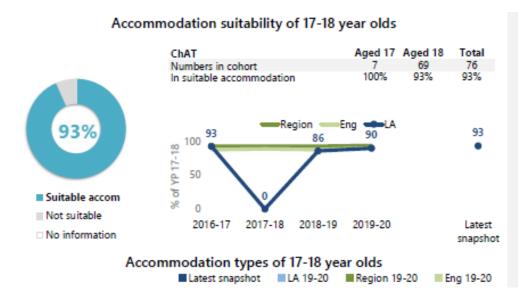


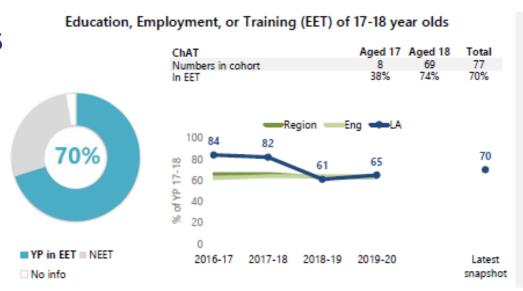
In Q2 four in ten missing episodes were less than 8 hours and 80% less than 24 hours



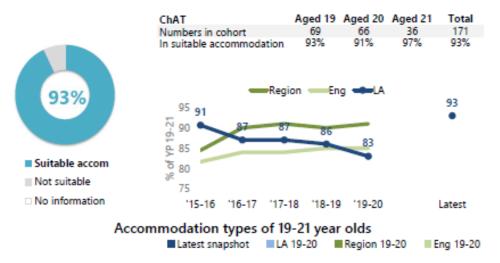
## **GREAT THINGS**

Actively working with 280 Care Leavers





#### Accommodation suitability of 19-21 year olds



#### Education, Employment, or Training (EET) of 19-21 year olds

